ELEVATE YOUR EXPECTATION
#LETS JAYCO







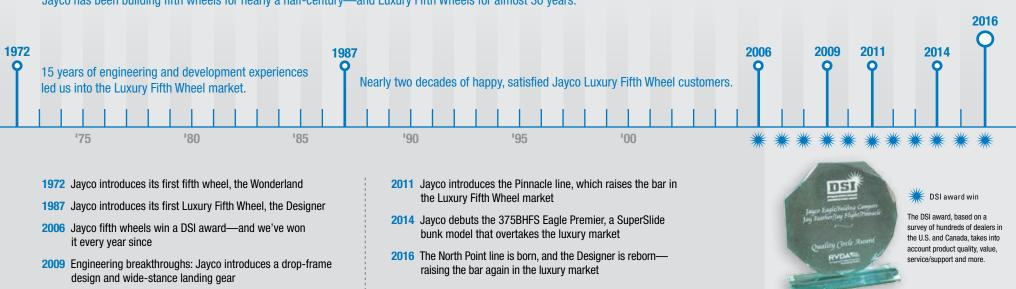
DESIGNER

LIVE THE LEGACY

When Jayco founder Lloyd Bontrager set out to build a better camping trailer nearly 50 years ago, he probably couldn't have imagined the lavish craftsmanship, awe-inspiring floorplans and stunning residential amenities we'd accomplish years later. Today, his legacy of excellence lives on—with Luxury Fifth Wheels that are as plush as they come.

NEARLY 50 YEARS OF ENGINEERING, LISTENING, LEARNING AND EVOLVING

Jayco has been building fifth wheels for nearly a half-century—and Luxury Fifth Wheels for almost 30 years.





LUXURY FIFTH WHEEL PACKAGE























Indulge and Impress


Premium features come standard, thanks to our Luxury Fifth Wheel and Designer Advantage Packages. They're the apex of towable comfort—where opulence meets unbeatable value. Now that's an indulgence you can feel good about.

LUXURY FIFTH WHEEL PACKAGE:

- 6-point electric auto-leveling system (1)
- Backup camera prep; camera and monitor optional (2)
- Carefree® power awning with Flex Guard fabric shield (3)
- Indoor/outdoor central vacuum system with kick pan (4)
- Franklin™ American-made residential furniture (5)
- Magnum Frame System (6)
- Magnum Truss™ XL6 Roof System (7)
- Helix Cooling System with Whisper Quiet technology (8)
- Quad-tread aluminum entrance steps (9)

- Bluetooth®/HDMI® high-output entertainment system
- · Cargo accessory receiver
- Electric thermostatically controlled fireplace
- Keyless main entrance door
- LED exterior lighting
- MOR/ryde® pin box
- Oversized battery compartment
- · Painted gelcoat fiberglass front cap
- · Power kitchen vent with wall controls
- · Sidewall and roof-mount solar prep
- Whole coach water purification system

DESIGNER ADVANTAGE PACKAGE













DESIGNER ADVANTAGE PACKAGE:

- Mega-Wall double-layer laminated sidewalls (1)
- Residential dishwasher (2)
- MyRV digital command system—featuring 7-inch command center tablet; Wi-Fi Hub; multiplex lighting; tank monitoring; bedroom and living area digital controls (3)
- Oversized apron-style stainless steel sink (4)
- Residential hardwood cabinet crown molding (5)
- Kitchen master storage and utility system—featuring cutting board drawer above wastebasket; pots and pans

- drawers; drawer organizers; and convenient sink cover storage (6)
- 30,000-BTU dual Whisper Quiet A/C system
- 39-inch hidden bedroom LED HDTV
- Tree Topper 8-foot main living area slideouts
- 8,000-pound axles
- 17.5-inch H-rated tires and custom rims
- Gel 360—front cap, rear cap and sidewalls all gelcoat fiberglass
- Induction-style cooktop
- King spa bathrooms with oversized showers

- Multiplex lighting
- LED-lighted slideout fascia and window treatments in living areas
- MOR/ryde LRE4100™ rubberized suspension system
- Stainless steel convection microwave oven
- Triple 30-pound LP capacity (90 pounds total)
- 80-inch Jayco Luxury Sleep System Gel Cool memory-foam mattress







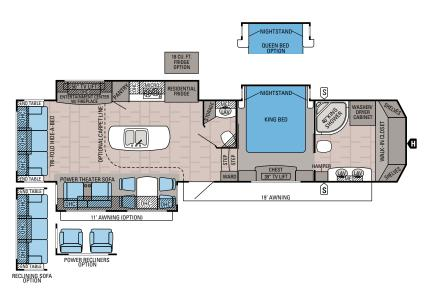












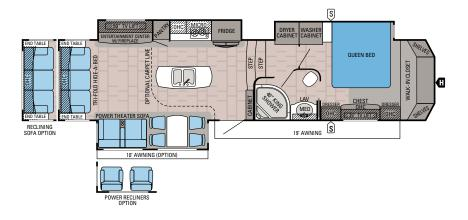
DESIGNER | 37FB

Ext. Length: TBD Ext. Height: TBD Unloaded Wt. (lbs.): TBD Sleeps: 4



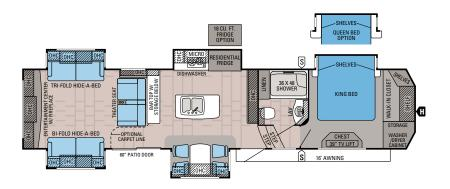
DESIGNER | 39FL

Ext. Length: 41' 7" Ext. Height: 160" Unloaded Wt. (lbs.): 15,200 Sleeps: 4-5



DESIGNER | 37RS

Ext. Length: 39' 10" Ext. Height: 161" Unloaded Wt. (lbs.): 14,265 Sleeps: 4



DESIGNER | 39RE

Ext. Length: 42' 3" Ext. Height: 161" Unloaded Wt. (lbs.): 15,155 Sleeps: 4-6

INTERIOR DÉCOR

DUNES



MIDNIGHT



ROSEWOOD



STORMCLOUD



DESIGNER SPECIFICATIONS

	MODELS	MODELS DIMENSIONS							WEIGHTS (LBS.)				TANKS (GALS.)		
	FLOORPLAN	TOTAL EXTERIOR LENGTH	EXTERIOR TRAVEL LENGTH*	EXTERIOR WIDTH	EXTERIOR HEIGHT (WITH A/C)	EXTERIOR HEIGHT (WITH OPTIONAL BEDROOM A/C)	INTERIOR HEIGHT (UPPER LEVEL)	UNLOADED VEHICLE WEIGHT	DRY HITCH WEIGHT	GROSS VEHICLE WEIGHT RATING	CARGO CARRYING CAPACITY	FRESH WATER CAPACITY (INCLUDES WATER HEATER)	GREY WASTE WATER CAPACITY	BLACK WASTE WATER CAPACITY	
_	37FB	TBD	TBD	102"	TBD	TBD	85"	TBD	TBD	TBD	TBD	85	82	100	
	37RS	39' 10"	38' 8"	102"	161"	161"	85"	14,265	2,995	17,500	3,235	85	95	50	
	39FL	41' 7"	40' 5"	102"	160"	160"	85"	15,200	3,085	17,995	2,795	85	117	37	
	39RE	42' 3"	41' 1"	102"	161"	161"	85"	15,155	2,745	17,995	2,840	85	95	50	

^{*}Distance from the pin box to the bumper; total exterior length may be longer.

Gross Vehicle Weight Rating (GVWR): The maximum permissible weight of the motorhome, including the Unloaded Vehicle Weight (UVW) plus passengers, personal items, all cargo, fluids, options and dealer-installed accessories. The GWWR is equal to or greater than the sum of the UVW and the Cargo Carrying Capacity.

Gross Combined Weight Rating (GCWR): The maximum allowable combined weight of the motorhome used as a tow vehicle and the attached towed vehicle.

It is important for your safety and enjoyment that you are aware of the weights and tow ratings of the RV you select. Consult a competent advisor for questions or advice. Whether you are new to RVing or a veteran, get a feel for the performance of your RV before heading out on the roadways. When you tow a vehicle with your RV, you must drive differently than when you drive a single vehicle. Practice hooking up, driving, backing up and braking in a safe environment or seek out professional instruction. Jayco affixes a weight label to each RV which lists weight information for that vehicle. Refer to that label to verify the vehicle will meet your requirements. See specifications chart above.

FULL-BODY PAINT OPTIONS



CRIMSON WAVE



CARBON STEEL



HORIZON SANDS

STANDARDS AND OPTIONS

LUXURY FIFTH WHEEL PACKAGE

6-point electric auto-leveling system

Backup camera/monitoring system prep Bluetooth/HDMI high-output entertainment system with 3-zone indoor/outdoor speakers

Cargo accessory receiver

Indoor/outdoor central vacuum system with kick pan

High-efficiency, thermostat-controlled electric fireplace

Keyless main entrance doors

LED exterior lighting

Magnum Frame System featuring Monster Beam gooseneck drop-frame

Magnum Truss XL6 Roof System featuring 6-inch continuous-radius roof rafters

MOR/ryde pin box

Oversized battery compartment

Painted and clear-coated gelcoat front cap

Power kitchen vent with wall-mount controls

Solar prep

Helix Cooling System with Whisper Quiet technology

Whole coach water purification system

Oversized, aluminum, quad-tread entrance steps Carefree power awning with Flex Guard fabric shield and LED light strip

Franklin American-made residential furniture

DESIGNER ADVANTAGE PACKAGE

8.000-pound axles

17.5-inch H-rated tires and custom rims

Mega-Wall double-layer laminated sidewalls 30,000-BTU dual Whisper Quiet A/C system

39-inch hidden bedroom LED HDTV

Tree Topper 8-foot main living area slideouts

80-inch Jayco Luxury Sleep System memory-foam mattress

Residential dishwasher

Gel 360 – front cap, rear cap and sidewalls all gelcoat fiberglass

Induction-style cooktop

King spa bathrooms with oversized showers LED-lighted slideout fascia and window

treatments in living areas

MOR/rvde LRE4100 rubberized suspension system

Multiplex lighting

Oversized, stainless steel, apron-style sink

Residential hardwood cabinet crown molding

Stainless steel convection microwave oven

Triple 30-pound LP capacity (90 pounds total)

Kitchen master storage and utility system featuring cutting board drawer above wastebasket; pots and pans drawers; drawer organizers; and convenient sink cover storage

MyRV digital command system—featuring 7-inch command center tablet; Wi-Fi Hub; multiplex lighting; tank monitoring; bedroom and living area digital controls

CUSTOMER VALUE PACKAGE

15,000-BTU central A/C

20-gallon refresh rate gas/electric auto-ignition Atwood water heater

Arched interior ceiling

Bath skylight

Bathroom power vent

Bedspread

Floor safe

Oversized folding exterior grab handle

Frameless G20 dark-tinted windows

LED interior lighting

Security lights

Slam-latch™ baggage doors

Sofa and bed pillows

Solid-surface kitchen countertops

STANDARD EXTERIOR EQUIPMENT

Full automotive cut-and-buff exterior paint package

Wide-body, 102-inch frame

Wide-stance front landing gear

TuffShell™ vacuum-bonded, laminated walls

Climate Shield™

Enclosed, insulated, heated underbelly

- High-BTU-output furnace
- Astro-Foil™ in roof and floors

Aerodynamic front and rear cap with LED lights

Seamless roof covering

12-inch I-class cambered structural steel I-beams

Super Lube™ hubs

Completely enclosed and protected slideout mechanisms

Frameless, dark-tinted, safety-glass windows

30-inch x 78-inch entry door with oversized window

Exterior marine-grade speakers (2)

Front awning arm convenience outlet

ExpansiView opera-style, floor-to-ceiling dining

Enclosed, protected basement drop-frame

Cable TV and outlet in basement

Stor-Galore™ pass-through basement storage with slam latches and strut assist

Heated, enclosed Uni-Dock™ utility center

50-amp power cord on power reel

40.000-BTU furnace

75-gallon fresh water tank

50-gallon black tank capacity minimum

Roof framed and prepped for solar panels

Sidewall prepped for solar panels

Cable and satellite input ports

Digital TV antenna

Outside grill prep

Under-mounted spare tire

Roof ladder

Hitch light

Upper-deck slideout convenience light

MOR/ryde cargo area tool drawer

EZ-Cord™ – cargo area extension cord access port

STANDARD INTERIOR EQUIPMENT

Custom, residential, miter-cut cherry cabinet doors with hidden hinges

Satin-nickel, custom, residential cabinet hardware

Hardwood cherry cabinet stiles

Hardwood framed headboard

Hardwood hallway steps with center carpet runners

Iron hallway assist railing

Iron interior assist handle

Hardwood slideout fascias

Decorative paneling with chair rail and baseboard in

select living areas

Decorative interior entryway light fixture

Residential-style pantry

Trash can drawer with butcher block cutting board drawer above

Steel ball-bearing drawer guides, 75-pound capacity with

Residential-grade, pull-out kitchen faucet

Water heater bypass

23-cubic-foot residential refrigerator with water/ice in door

1.000-watt inverter

Residential-grade travertine-look vinyl flooring

Shaw® R2X stain-resistant residential carpeting

"Night Light" toe-kick lighting in bedroom, bathroom

90-amp power center with Charge Wizard®

Closeable and directional A/C vents

Tri-fold hide-a-bed sofas with ottoman

Power theater seat sofa

Ceiling fan (n/a on 39FL)

Class A-style hardwood ceiling mantle with LED accent lighting

LED ceiling lights throughout

Porcelain bath stool with foot flush

Under-mounted stainless steel bathroom lavatory sink

Solid-surface bathroom lavatory backsplash

Kingston cherry cabinetry in bathrooms

Robe hooks in bath

Hardwood headboard

Oversized drawer storage in bed base

Walk-in-style front closet with dual hanging rods

and cedar lining

Mullion-style front wardrobe doors

Washer/dryer prep (accommodates stackable unit)

Oversized bedroom dresser storage

Bedroom slide fascia built-in night stand storage system

Dual USB charging centers in kitchen, near sofa in living area and near night stand in bedroom

OPTIONS

Customer Value Package with heat pump

Kingston cherry Cabinetry Package

Hydraulic disc brakes

Goodvear® tires

Queen bed

Carpet in living area (n/a on 39FL)

Reclining sofa (n/a on 39FL)

Power recliner chairs (2) in lieu of theater seating (37FB)

18-cubic-foot, 2-way Norcold® refrigerator with icemaker

Backup camera and monitoring system

Tailgate TV: 39-inch cargo area TV on sliding bracket

Third ducted, 15,000-BTU A/C (39FL)

Generator prep

5,500-watt generator

Extreme Weather Package: 110V heat pads on holding tanks,

12V wrapped fresh water line Dual-pane, all-weather windows

Second power awning with Flex Guard (37RS, 39RE)

Slideout awning covers

Exterior propane gas grill

LET'S JAYCO—AND LEAVE OUR WORRIES BEHIND.



When you go with Jayco, you get one of the industry's strongest frames and rock-solid construction.

- 1. Vacuum-bonded, Mega-Wall sidewalls for better protection from the elements
- 2. Automotive-grade, cut-and-buff, full-body paint package and Gel 360 premium gelcoat fiberglass front cap, rear cap and sidewalls for a sleek, durable exterior
- 3. Magnum Truss XL6 Roof System withstands 4,500 pounds-50 percent more than other roofs
- 4. Welded aluminum Magnum Frame System for a durable, lightweight structure
- 5. Double layer of fiberglass insulation behind the front cap, plus Flexfoil® and fiberglass insulation in the floor to provide extra warmth where it's needed most in the bedroom

- 6. Painted gelcoat fiberglass front cap withstands the rigors of the road with infused paint and gel coating, plus 1/4-inch plywood bracing for additional support—not typically found on competing fifth wheels
- 7. 17.5-inch H-rated tires and custom rims
- 8. Hydraulic disc braking system
- 9. MOR/ryde LRE4100 rubberized suspension system provides smoother towing and better protection from damaging road shock
- 10. Helix Cooling System with Whisper Quiet technology
- 11. 6-point electric leveling system
- 12. Carefree power awning with Flex Guard fabric shield

We know that your family fun rides on our commitment to quality. So we go the extra mile to make products that last and stand behind them longer than anyone in the business.



JAYCO'S ROOF **VS** OTHER ROOFS





4.500 POUNDS ON A JAYCO ROOF VS. OTHER ROOFS

THE MAGNUM TRUSS XL6 ROOF SYSTEM **50** percent stronger

- 13. Quad-tread aluminum entrance steps
- 14. Keyless main entrance door
- 15. Cargo accessory receiver
- 16. Sidewall and roof-mount solar prep
- 17. MOR/ryde pin box
- 18. Magnum Frame System
- 19. Backup camera



Extend your camping season with the Jayco Climate Shield. It protects against extreme heat and extreme freezing—even in temperatures as high as 100 degrees or as low as zero degrees (Fahrenheit).*

LIVING ROOM







KITCHEN



BATHROOM

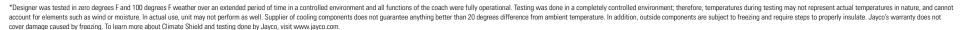






BEDROOM







Many competitors modify or weld stock frames, which can weaken the integrity of your foundation. Jayco's custom-manufactured frames offer higher strength and durability.



Full-width outriggers: We build on full-width outriggers that are spaced 4-6 feet apart (vs. 8 feet) to better support the weight of the wall.

4-6 ft.

a superior 2-inch x 6-inch tube perimeter structure to better support the bedroom sidewalls. Competing fifth wheels have a smaller frame; these manufacturers add a sidewall support seam to compensate for expansion joints.

I-class cambered structural steel I-beams: Jayco uses a unique molded, one-piece design to prevent unit from twisting; competing three-piece I-beams can warp over time at the welded seams.

Learn more at StrongFoundation.Jayco.com



Generations of family fun.

Meet your Jayco Dealer

We work hard—so you can play hard. From finding the perfect Jayco for your family to providing flexible financing options and full-service support, we're here to help.





Travel with confidence, with our industry-leading, bumper-to-front limited warranty and a year's access to Coach-Net[™]—the country's largest RV emergency road service.

For a copy of our 2-year limited warranty with full terms and conditions, please contact your local Jayco dealer.

ecoadvantage^{*}

Jayco's long-term commitment to generations of family fun

After four years of increased efforts to eliminate waste, conserve energy and increase recycling, we've come a long way in building RVs that are not only better for your family—but also better for the planet. Learn more at Jayco.com/EcoAdvantage

Follow Jayco





