LUXURY ON THE GO MELBOURNE

MELBOURNE



MELBOURNE

MOTORHOMES BY JAYCO

(030)


BY JAYCO®

MOTORHOMES

MELBOURNE

LUXURY ON THE GO

You won't care if there's a bend in the road. A steep hill. Or a narrow street. With the Jayco Melbourne, you'll welcome the journey. Designed for well-traveled people—and for those who love to travel well—Melbourne masters maneuverability with a Triton 305 HP engine and Ford E-450 chassis. Meanwhile, well-appointed interiors, complete with Washington Glazed cabinetry, an Optima leather lounger and a Cloud Ten pillowtop mattress, deliver the ultimate luxury package. Travel well.



MOTORHOMES

LUXURY STARTS WITH AN ATTENTION TO DETAIL

A. MELBOURNE'S WELL-APPOINTED CAB Maneuver the roads in comfort thanks to an Optima leather driver seat with 6-way power.

B. TRITON 6.8L EFI V-10 305 HP ENGINE Melbourne combines the robust Triton engine with a Ford E-450 chassis for ultimate handling.

C. CONVECTION MICROWAVE You'll forget you're cooking in an RV thanks to modern, high-end kitchen appliances.

D. ELECTRIC-POWERED STEPS Make a grand entrance thanks to convenient electric-powered entry steps.

E. SOLID-SURFACE COUNTERS High-gloss countertops combine with matching sink covers for a stunningly functional kitchen.

F. AERODYNAMIC, SEAMLESS FRONT CAP The front cap creates a more aerodynamic ride, while its seamless design provides leak protection.

B





YOU WANT PEACE OF MIND

That's why we offer our exclusive 2-year Co-Pilot Warranty, the industry's best and most comprehensive warranty program.



TO LEARN MORE ABOUT OUR QUALITY CONTROL TESTING, SCAN HERE WITH YOUR SMARTPHONE.



WITH YOUR PURCHASE

Every Jayco RV undergoes rigorous quality control testing before it leaves the factory, so you can be confident your new Jayco will continue to provide the ultimate in reliability for years to come.

For a copy of our 2-year Co-Pilot limited warranty with full terms and conditions, ask your local Jayco dealer.



MOTORHOMES

JAYCO CONSTRUCTION

At Jayco, we've built a reputation for superior construction and craftsmanship. We always use top-quality materials and innovative manufacturing techniques—down to the smallest details. The result? Unmatched resale value and peace of mind in an RV that's built to handle whatever the road throws at it, while outlasting everything but your memories.



OLD WORLD CRAFTSMANSHIP

Jayco's dedicated production team includes Amish craftsmen who build with well-honed woodworking techniques passed down for generations.

ecoadvantage^{**}

www.jayco.com/ecoadvantage



THE JAYCO ECOADVANTAGE IS OUR COMPANY'S COMMITMENT TO PROTECTING THE ENVIRONMENT. Scan this QR code with your smartphone to watch a video about our efforts and the impact we're making on our planet.

WALL CONSTRUCTION

AELBOUR

- 1 Vacuum-bonded layers: Involves 15-18 minutes of 144 tons of pressure to ensure a stronger bond
- 2 High-gloss, gel-coated fiberglass exterior and standard Diamond Shield paint protection: Withstands use, travel and UV damage while creating a stunning package
- 3 Curved sidewalls and seamless front cap: Increases aerodynamics, while the cap adds durability and leak protection where it's needed most

FLOOR CONSTRUCTION

- 4 Vacuum-bonded layers: Backed by computer monitoring and constant quality control checks, Jayco prides itself on building a solid foundation
- 5 Welded aluminum frame: Lighter than wood, increases Melbourne's maneuverability
- 6 Structurwood floors: Creates one of the industry's strongest foundations

ROOF CONSTRUCTION

- 7 Vacuum-bonded layers: Laminates materials together using more pressure than typical pinch-roll process
- 8 Seamless fiberglass shield: Features one-piece construction, ensuring better leak protection
- 9 ¼" plywood decking on 5" arched welded aluminum trusses: More moisture resistant, plywood holds up to the elements
- **10** Bead-foam insulation (R-23): Maintains interior temperatures

PERFORMANCE

- 11 Rubber body mounts with Hellwig helper springs: Reduces vibration
- 12 MOR/ryde frame: Extends chassis for optimal weight distribution and features durable design with one-piece assembly, laser-shear, tight-fit construction and consistent, robotically-welded structure
- 13 Ford E-450 chassis and Triton 6.8L V-10 305 HP engine: Features a 19,500 lbs. GCWR with up to 5,000 lbs. of towing capacity

STANDARDS AND OPTIONS

STANDARD EXTERIOR EQUIPMENT	One-piece solid-surface, high-glo
TuffShell vacuum-bonded 5" crowned	countertop with integrated deep
laminated roof	with (2) sink covers
One-piece fiberglass roof	High-rise, single-lever faucet
TuffShell vacuum-bonded laminated floor	with pull-out sprayer
and sidewalls	Brushed nickel fixtures
Unitized, 1-1/2" floor construction	Plexiglas splash guard (select mo
Bead-foam insulation (R-23 max roof,	Kitchen mini blind
R-9 max floor, R-6 max walls)	6 cu. ft. refrigerator
Welded aluminum sidewall framework	Under-counter convection microw
with curved wall construction	with 3-burner cooktop and range
High-gloss, gel-coated sidewalls	Dream Dinette mechanism, raise
Front and rear gel-coated fiberglass caps	lowers dinette tabletop
Painted skirting	High-intensity halogen recessed
Diamond Shield paint protection film	12V lighting package
Fiberglass running boards	78" ceiling height
Completely enclosed and protected slide	Padded vinyl ceiling
mechanisms	Auto-ignition furnace with wall th
Electric-powered, double-entrance step	Interior Command Center
Heavy-duty entrance grab handle	
Entrance door gas strut	Cable TV hookup with RG-6 coax Crank-up digital antenna for TV
Radius-cornered entrance door with screen	
	with signal booster
Keyless entry touchpad	Prep for satellite dish for roof and
Patio light with inside switch	Entertainment center in front, inc
12V electric patio awning	32" digital LCD HDTV
Slideout topper awnings	Decorative sofa pillows
Exterior speakers, high-output,	Fabric-covered box valances
marine-grade (2)	with lambrequin legs
Lockable exterior storage compartments	Leather touch comfort lounger
with door pulls	with arm-rest cup holders
Onan 4,000-watt MicroQuiet generator	Residential linoleum floor
with auto-changeover	Trackless carpeting with padding
Dual-sliding battery tray	ABS shower with one-piece surro
House battery	Robe/towel hooks
Illuminated battery disconnect switch	Removable clothing rod in showe
12V electrical system with 110V,	(select models)
60-amp power converter	Porcelain stool with foot flush
30-amp power cord	Residential medicine cabinet wit
120V G.F.C.I. protected exterior receptacle	Skylight in shower with light (select
Black holding tank sprayer	Stainless-steel sink bowl in bath
Sewer hose compartment with door	6-panel residential-style passage
Hookup for city water	Accordion door to rear bedroom
12V demand water pump	Halogen bedroom reading lights
Conveniently placed water pump switches	Padded headboard
Water purification system	Powered attic fan
Heated holding tanks, 12V pads	Queen bed with Cloud Ten pillow
Outside shower	mattress and quilted bedspread
Roof ladder	22" bedroom LCD HDTV

STANDARD INTERIOR EQUIPMENT

Washington Glazed raised-panel cabinetry with deluxe hidden hinges Lumbercore, screwed-style cabinet construction Under-cabinet halogen lighting Ball bearing drawer guides, 75-lb. capacity with full-drawer extension

ne-piece solid-surface, high-gloss Padded wings behind cab untertop with integrated deep bowls ith (2) sink covers gh-rise, single-lever faucet ith pull-out sprayer ushed nickel fixtures exiglas splash guard (select models) tchen mini blind cu. ft. refrigerator nder-counter convection microwave ith 3-burner cooktop and range hood ream Dinette mechanism, raises and wers dinette tabletop gh-intensity halogen recessed V lighting package " ceiling height added vinyl ceiling uto-ignition furnace with wall thermostat terior Command Center ble TV hookup with RG-6 coax ank-up digital antenna for TV ith signal booster ep for satellite dish for roof and sidewall tertainment center in front, includes " digital LCD HDTV ecorative sofa pillows bric-covered box valances ith lambrequin legs ather touch comfort lounger ith arm-rest cup holders camera monitor with built-in GPS sidential linoleum floor ackless carpeting with padding **OPTIONS** 3S shower with one-piece surround be/towel hooks movable clothing rod in shower elect models) prcelain stool with foot flush sidential medicine cabinet with mirror cylight in shower with light (select models) ainless-steel sink bowl in bathroom panel residential-style passage doors cordion door to rear bedroom alogen bedroom reading lights added headboard wered attic fan een bed with Cloud Ten pillowtop

" bedroom LCD HDTV STANDARD DRIVING EQUIPMENT

Auxiliary start switch 3-point lap and shoulder safety belts (driver and passenger) Optima leather driver seat with 6-way power Optima leather passenger seat Padded fabric headliner

Lower cab privacy drape Dome lights Power windows and door locks Tilt steering wheel Power anti-lock brakes with power steering A/C and cruise control Triton 6.8L EFI V-10 305 HP engine Ford E-450 chassis 5-speed automatic Torqueshift series transmission with overdrive 55-gal. fuel tank 53-lb. chassis-mounted propane tank 130-amp alternator 5,000-lb. rated hitch with 7-way plug Wheel liners Hellwig helper springs Rubber insulation body mounts Automotive taillights CUSTOMER VALUE PACKAGE Portable, outside gas grill Tankless water heater 400-watt inverter 15,000-BTU A/C with heat pump Back-up and side-view cameras Deluxe, remote-control, heated, side-view mirrors Touch-Screen Premium In-Dash Sound System AM/FM/CD/DVD with back-up

Aluminum rims Hydraulic leveling jacks Premium Paint Package: Cinnamon Premium Paint Package: Sandrift Customer Value Package Electric leather comfort lounger

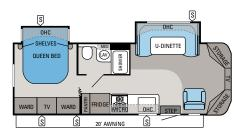


FOR A COMPLETE LIST OF STANDARDS AND OPTIONS, SCAN HERE WITH YOUR SMARTPHONE OR VISIT JAYCO.COM.

S SHELVES QUEEN BED

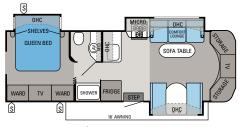
MELBOURNE 26A

Ext. Length: 28' 9" Ext. Height: 128" Sleeps: 3-4



MELBOURNE | 28F

Ext. Length: 30' Ext. Height: 128" Sleeps: 3-4



MELBOURNE 29D

Ext. Length: 31' 7" Ext. Height: 128" Sleeps: 4-5

INTERIOR DÉCOR CHOICES

MIDNIGHT



NUTMEG



WALNUT



EXTERIOR PAINT CHOICES



SANDRIFT PREMIUM PAINT



CINNAMON PREMIUM PAINT

SPECIFI	CATIC	ONS	EXT. HEIGHT		GROSS VEHICLE	GROSS COMBINED			FURNACE	FRESH WATER	GRAY WASTE WATER	BLACK WASTE WATER
FLOORPLAN	EXT. LENGTH	EXT.	(WITH	INT.	WEIGHT	WEIGHT RATING (LBS.)		WHEEL	AUTO-IGNITION	CAPACITY	CAPACITY	CAPACITY
		WIDTH	A/C)	HEIGHT	RATING (LBS.)		ENGINE/SIZE	BASE	(BTUS)	(GALS.)	(GALS.)	(GALS.)
26A	28' 9"	96"	128"	78"	14,500	19,500	6.8LTRITON EFI V10	181"	31M	32.75	34	32
28F	30'	96"	128"	78"	14,500	19,500	6.8LTRITON EFI V10	191"	31M	32.75	34	32
29D	31' 7"	96"	128"	78"	14,500	19,500	6.8LTRITON EFI V10	212"	31M	31	34	32

FLOORPLANS





THE Jayco family story

THE JAYCO STORY BEGAN IN 1968 WITH OUR FAMILY—THE BONTRAGERS. Lloyd Bontrager created an innovative, easy-to-use lifter system that led to a better fold-down camper. Loaded with more conveniences, he believed his camper would bring families closer together.

Since then, the Jayco family has grown. From our factory to our front office, from our salespeople to our suppliers, our family bond is four decades strong with the support of more than 300 Jayco dealers.

Together, we're helping make new family stories. YOUR FAMILY STORY.

welcome to the Jayco family



tread lightly!

restoration.

Establishing a solid relationship with your local Jayco dealer is a key component in the enjoyment of your new Jayco. By purchasing from a local dealer, you will have a convenient location for sales, parts and service support. We hope you enjoy working with them as much as we do.

JayPhys

program today.



Coach-Net

Travel worry-free with Jayco's Customer First Roadside Assistance program, yours at no cost during your first year of ownership. This program is offered through Coach-Net, the largest RV emergency road service in the country, and gives you immediate access to dependable roadside assistance

and support services with a simple phone call.

As a Jayco owner, you can be part of the Jayco Jafari International Travel Club. Ask your dealer about the Jafari "flight" in your area, write Jayco or visit our website.

Gross Vehicle Weight Rating (GVWR): The maximum permissible weight of the motorhome, including the Unloaded Vehicle Weight (UVW) plus passengers, personal items, all cargo, fluids, options and dealer-installed accessories. The GVWR is equal to or greater than the sum of the UVW and the Cargo Carrying Capacity.

Jayco proudly sponsors Tread Lightly!, a nonprofit

organization whose mission is to empower generations

to enjoy the outdoors responsibly through education and

Gross Combined Weight Rating (GCWR): The maximum allowable combined weight of the motorhome used as a tow vehicle and the attached towed vehicle.

From RV insurance to extended warranties, JayPlus has it

covered. Ask your Jayco dealer about our exclusive JayPlus

It is important for your safety and enjoyment that you are aware of the weights and tow ratings of the RV you select. Consult a competent advisor for questions or advice. Whether you are new to RVing or a veteran, get a feel for the performance of your RV before heading out on the roadways. When you tow a vehicle with your RV, you must drive differently than when you drive a single vehicle. Practice hooking up, driving, backing up and braking in a safe environment or seek out professional instruction. Jayco affixes a weight label to each RV which lists weight information for that vehicle. Refer to that label to verify the vehicle will meet your requirements. See specifications chart inside.

Jayco, Inc., P.O. Box 460, Middlebury, IN 46540, www.jayco.com 🏽 🚥

See dealer for further information and prices. All information in this brochure is the latest available at the time of publication approval. Jayco reserves the right to make changes and to discontinue models without notice or obligation. Photos in this brochure may show optional equipment and props for photography purposes. RVs built for sale in Canada may differ to conform to Canadian codes. ©2012 Jayco, Inc. 13-MELB-PL 1012-20K. Printed in U.S.A.